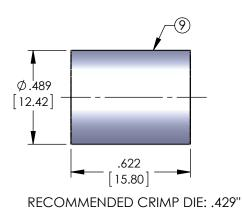
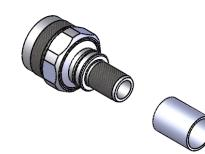


	RFN-1006-49I			
REV	DESCRIPTION	DATE	APPR	
-	ENGINEERING RELEASE	04/18/13	JDM	
Α	UPDATED PERFORMANCE DATA	07/17/13	JDM	



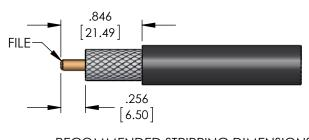


## SPECIFICATIONS:

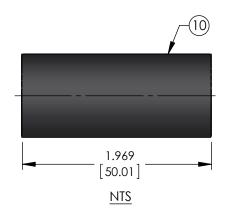
IMPEDANCE: 50 Ohms FREQUENCY RANGE: 0-11 GHz VSWR: <1.10:1 UP TO 3GHz VSWR: <1.2:1 @ 3 GHz THROUGH 8 GHz

WORKING VOLTAGE: 1K V rms Max. @ Sea Level INSULATION RESISTANCE: 5k M Ohms min. TEMPERATURE RANGE: -65°C TO 165°C INSERTION LOSS(dB): 0.06 dB MAX. x√f(GHz) FOR TIMES LMR®400, COMMSCOPE CNT®400,

BELDEN 8214 & 9913



RECOMMENDED STRIPPING DIMENSIONS NTS



10	TUBING	1	POLYOLEFIN	BLACK	ROHS
	FERRULE	1	BRASS	WHITE BRONZE	COMPLIANT
8	SHELL	1	BRASS	WHITE BRONZE	
7	GASKET	1	SI RUBBER	ORANGE	UNLESS OTHERWISE SPECIFIED:
6	RETAINING RING	1	BRASS	WHITE BRONZE	DIMENSIONS ARE IN INCHES
5	GROUNDING RING	1	BRASS	WHITE BRONZE	ALL DIMENSIOS ARE FOR
4	INSULATOR	1	PTFE	NONE	REFERENCE ONLY
3	INSULATOR	1	PTFE	NONE	
2	PIN	1	PHOS. BRONZE	GOLD	CABLE GROUP
1	BODY	1	BRASS	WHITE BRONZE	CODE
NO	DESCRIPTION	QTY	MATERIAL	FINISH	01560

	NAME	DATE					
DRAWN	C. ZUNIGA	07/17/13					
CHECKED							
ENG APPR.			Ī				

## PROPRIETARY AND CONFIDENTIAL

THE INFORMATION CONTAINED IN
THIS DRAWING IS THE SOLE
PROPERTY OF
RF INDUSTRIES. ANY
REPRODUCTION IN
PART OR AS A WHOLE WITHOUT THE
WRITTEN PERMISSION OF RF
INDUSTRIES IS STRICTLY PROHIBITED.

## RF INDUSTRIES

7610 MIRAMAR RD. SAN DIEGO, CA. 92126 858-549-6340 FAX 858-549-6345

TITLE:

## N PLUG, CRIMP

FOR SOLID CENTER CONDUCTORS

SIZE DWG. NO.

A RFN-1006-491 A

SCALE: NTS NOTES: SHEET 1 OF 1